

531C-x-27 Series RF Driver



1106

The 531C series RF Drivers are designed to operate with Isomet 27MHz and compact Q-switches for the proportional (analog) control of laser beam intensity.

Contained in these Drivers is a crystal oscillator, a wideband balanced diode ring modulator, and RF power amplifier. A high speed, balanced ring modulator is used to modulate the carrier amplitude under the control of the video input. The resulting double sideband AM signal is subsequently amplified by a Class A MOSFET amplifier.

Efficient heat transfer from the driver is required. The mounting base must be attached to an external heat sink not exceeding a temperature of 70°C. The supply to the 531C-2-27 driver is internally regulated and thus will accept a wide DC power input range. The DC input is not internally regulated on C-L, C-4 and C-6 variants.

SPECIFICATIONS

 $\begin{array}{lll} \text{Output impedance:} & 50\Omega \text{ Nominal} \\ \text{Load Mismatch VSWR:} & 2:1 \text{ Max} \\ \text{RF On-Off Ratio:} & >37\text{dB} \end{array}$

Analogue Input: 0 - 1V * for 100% depth of modulation

50 ohm input impedance

Frequency Accuracy: ± 0.003% Frequency Stability: ± 0.003%

DC Power Input: 531C-L-27 +15Vdc regulated to \pm 1%, < 400mA

531C-2-27 +22 to +30Vdc regulated to \pm 1%, < 500mA 531C-4-27 +24/+28Vdc regulated to \pm 1%, < 500mA +24/+28Vdc regulated to \pm 1%, < 700mA

Temperature Range: 0°C to 60°C ambient, temperature at

mounting face must not exceed 60°C.

Mounting Orientation: Any

Dimensions: See Outline, reverse side.

[* Other options available 0-5V, 0-10V and TTL compatible]

PERFORMANCE

Model	Centre <u>Frequency</u>	Minimum Rise Time	RF Drive <u>Power</u>	Supply
531C-L-27	27MHz	10nsec	>1.5 W	+15V
531C-2-27	27MHz	10nsec	>3.0 W	+22 to +30V
531C-4-27	27MHz	10nsec	>3.6 W	+24V
531C-6-27	27MHz	10nsec	>6.0 W	+24V

ALL SPECIFICATIONS SUBJECT TO CHANGE WITHOUT NOTICE

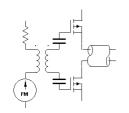
ISOMET CORP, 5263 Port Royal Rd, Springfield, VA 22151, USA.

Tel: (703) 321 8301 Fax: (703) 321 8546

E-mail: ISOMET@ ISOMET.COM Web Page: WWW.ISOMET.COM

Quality Assured.

In-house: RF & Digital design Software Development OEM manufacture



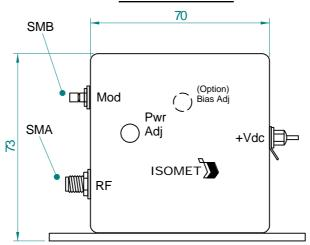
531C-x-27 Series

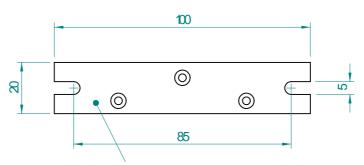


1106

RF Driver

OUTLINE DRAWING





Mounting Flange to Heatsink Apply Thermal Compound Max. Temp 70deg C

Dim'n: mm

* Options Add Suffix

Input BIAS : '-B'
0-5V modulation : '-V'
0-10V modulation : '-X'

(TTL compatible = 521C-27 series)

ALL SPECIFICATIONS SUBJECT TO CHANGE WITHOUT NOTICE

ISOMET CORP, 5263 Port Royal Rd, Springfield, VA 22151, USA.

Tel: (703) 321 8301 Fax: (703) 321 8546

E-mail: ISOMET@ ISOMET.COM Web Page: WWW.ISOMET.COM

Quality Assured. In-house: RF & Digital design Software Development OEM manufacture